Run Date = 3/22/2021

Source = FSM WebIZ (IIS)

Reporting Criteria

Provider = By State

Timeframe = 12/31/2020 through 03/21/2021

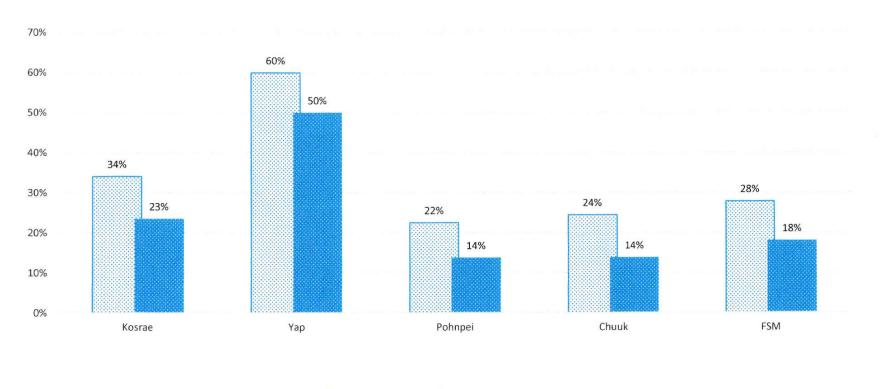
Age = 18 - 100 years old

Using 2010 Census

FSM COVID-19 VACCINATION

Entity	Population	Eligible	Vaccine	1/2	Vaccine	1st dose	1st dose	2nd dose	2nd dose	Doses Adn	ninistered		
		population	Allocation	Allocation	Allocation	% use	in stock	% use	in stock				
	1	(18 and	Moderna	Moderna	Jassen								
	l	older)using								1st Dose	2nd Dose	% Coverag	e
		2010 census										1st Dose	2nd Dose
Kosrae	6,616	3,712	6,600	3,300		38%	2,040	26%	2,430	1,260	870	34%	23%
Yap	11,377	6,951	10,000	5,000		56%	2,206	47%	2,671	2,794	2,329	40%	34%
Pohnpei	36,196	20,799	15,900	7,950		56%	3,461	34%	5,212	4,489	2,738	22%	13%
Chuuk	48,654	27,237	14,100	7,050	800	68%	2,221	39%	4,331	4,829	2,719	18%	10%
FSM	102,843	58,699	46,600	23,300	800	57%	9,928	37%	14,644	13,372	8,656	23%	15%

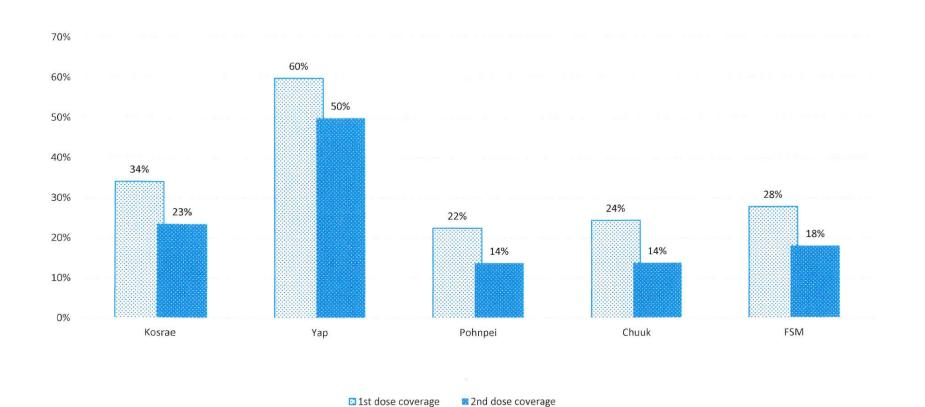
FSM COVID-19 vaccine Coverage on Main islands Only 18 yrs. and Older, March 21, 2021



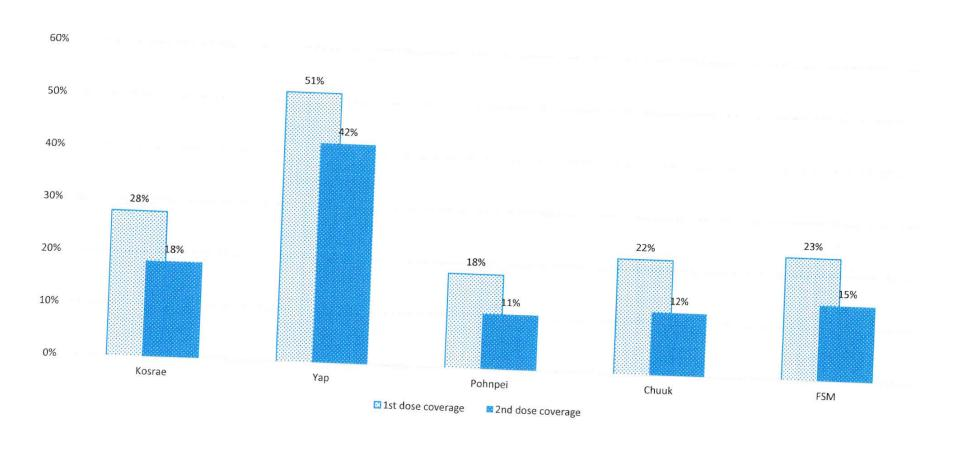
■ 1st dose coverage

2nd dose coverage

FSM COVID-19 vaccine Coverage on Main islands Only 18 yrs. and Older, March 21, 2021



FSM COVID-19 vaccine Coverage on the Main islands Only 18 to 49 yrs. Old, March 21, 2021



FSM COVID-19 vaccine Coverage on Main islands Only 50 yrs. & Older, March 21, 2021

